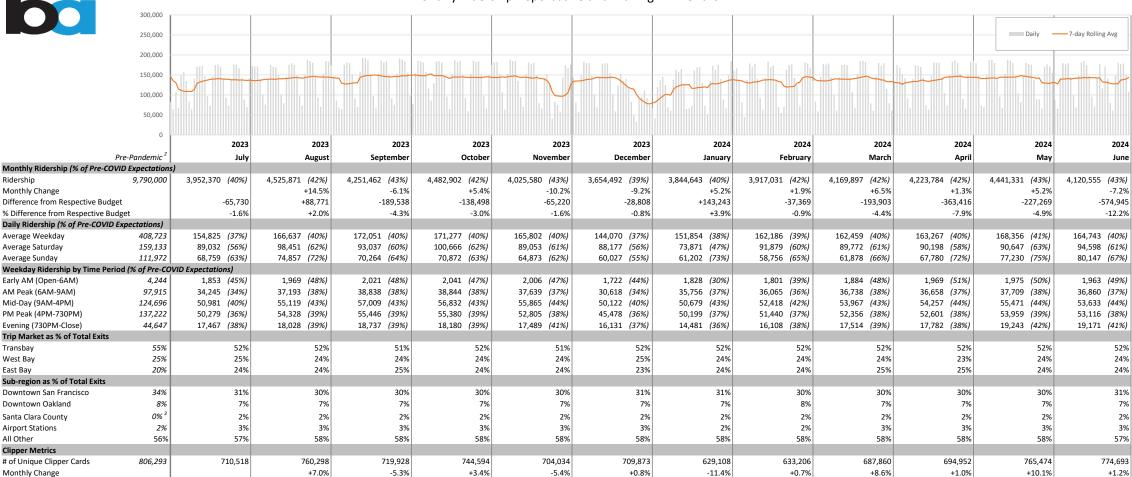
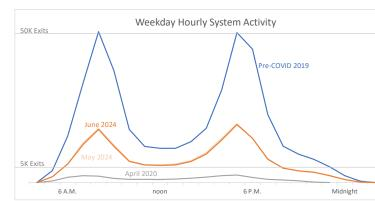


Monthly Ridership Report June and Trailing 12-months¹





10.4

5.6

6.0

5.9

6.1

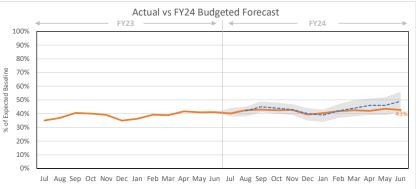


5.8

5.2

6.2

6.3



6.2

5.9

5.4

6.2

Notes:

Trips per Card

1. June 2024 ridership is preliminary and unaudited.

2. Pre-pandemic metrics provided as a generalized baseline. Calculated from 2019 calendar year ridership.

3. South Bay stations of Milpitas and Berryessa not included in 2019 pre-pandemic, as stations were not open.